



# COVID-19 Vaccination Uptake in Ireland Weekly Report

Week 13 2022 (week ending Sunday 3rd April 2022)

#### **Key highlights of % uptake to date:**

Fully vaccinated: 18+ years: 95.1%

12-17 years: 76.6%

5-11 years: 21.7%

• Booster: **12+ years: 67.7%** 

Immunocompromised: 12+ years: 2.9%

Data relating to vaccinations are continually being updated as new individuals are registered, vaccinations take place and data cleaning is undertaken. Data presented here relate solely to data extracted from HSE COVID-19 Integrated Information Services (IIS) data lake environment at the specified time.

### **Background**



Authorised COVID-19 vaccines in Ireland are

- Comirnaty (Pfizer/BioNTech)
- Spikevax (formerly COVID-19 Vaccine Moderna)
- Vaxzevria (formerly COVID-19 Vaccine AstraZeneca)
- COVID-19 Vaccine Janssen
- The primary vaccination programme commenced in
  - December 2020 for adults
  - August 2021 for 12-17 year olds
  - January 2022 for 5-11 year olds
- Booster and immunocompromised additional doses were administered from the end of September 2021 onwards

Further information on vaccines recommended by the National Immunisation Advisory Committee (NIAC) is located at NIAC website <a href="covid19.pdf">covid19.pdf</a> (hse.ie)

### Methods for vaccination uptake calculation

- Data were provided by HSE Office of the Chief Information Officer (OCIO) based on data in the IIS data lake environment
- Data presented includes COVAX (COVID-19 vaccination information system) registered vaccinations and GP and pharmacy administered vaccinations
- Overall population uptake is calculated based on CSO population estimates\* of 2021 (April 2021/H1)
  - n=4,963,363 total
  - n=4,634,508 for eligible 5+ year olds
  - n=4,152,710 for eligible 12+ year olds
  - n=3,745,527 for adults/18+ year olds
- Due to the estimated nature of the estimated total population sizes from the CSO in 2021 and some data quality issues a tolerance of + /- 2% should be applied to any age group uptake data
- Where county and/or age group calculation of estimated uptake exceeds 100% due to unidentified data quality issues or where the numerator exceeds the population estimate/denominator then the uptake will be rounded to 99.9% (unless otherwise indicated in the report)

#### **Definitions**



### Fully vaccinated

Individuals who have completed a vaccination schedule based on vaccine brand (two doses of a two dose schedule and one dose of a one dose schedule)

### Partially vaccinated

Individuals who have received a single dose of a two dose schedule

### Additional immunocompromised dose

Additional dose administered to an individual on a three dose primary schedule due to immunocompromising condition or treatment

#### Booster dose

Additional doses administered to people who have completed a primary vaccination schedule (fully vaccinated)

# Percentage COVID-19 vaccination uptake of eligible population\* by age group and vaccination status



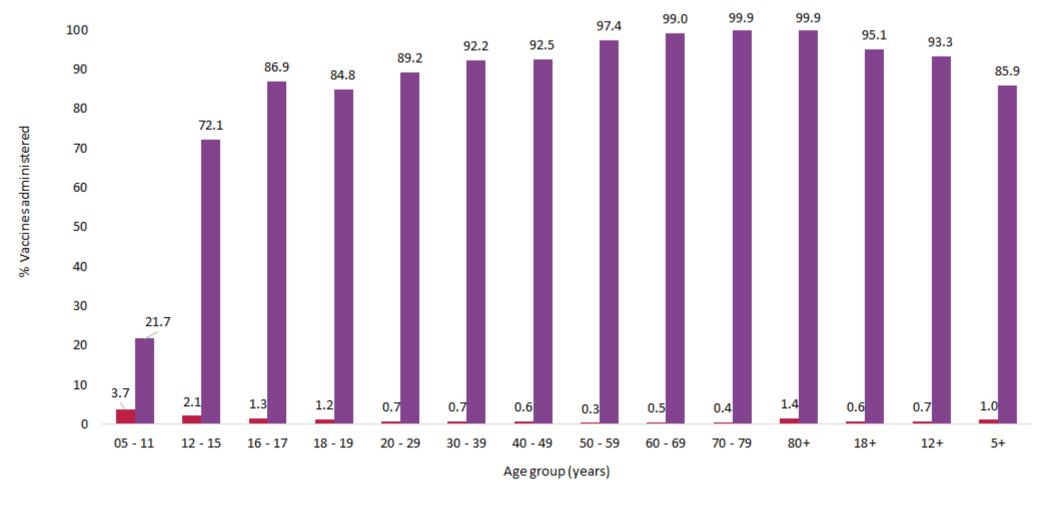
Age group	Partially vaccinated	Fully vaccinated	Additional immunocompromised dose received**	Booster dose received**		
18+ years	0.6%	95.1%	3.2%	76.2%		
12-17 years	1.8%	76.7%	<1%	18.9%		
5-11 years	3.7%	21.7%	<1%	n/a		

<sup>\*</sup>Population Denominator Based on CSO/HIU 2021 April 2021/H1 estimates

<sup>\*\*</sup>Changes to recommendations relating to age groups for whom additional/booster doses recommended since September 2021 makes interpretation of additional booster and immunocompromised doses difficult

# Percentage COVID-19 vaccination uptake of 12+ years eligible population\* by age group\*\* and vaccination status





<sup>■</sup> Partially vaccinated as % of population\*

Note: Where calculation of estimated uptake exceeds 100% due to unidentified data quality issues, the uptake will be rounded to 99.9%

<sup>■</sup> Fully vaccinated as % of population\*

<sup>\*</sup>Based on CSO/HIU 2021 April 2021/H1 estimates

<sup>\*\*</sup>Excludes vaccinations administered where age was not reported

# Estimated % fully vaccinated of eligible population\* by county of residence\*\* and age group



County of															
residence	5-11	12-15	16 - 17	18 - 19	20-29	30-39	40-49	50-59	60-69	70-79	80+	18+	12+	12-17	5+
Carlow	22.7	77.6	93.4	99.5	96.9	95.8	99.9	99.9	99.9	99.9	99.9	99.9	99.9	82.6	91.7
Cavan	13.7	67.1	85.6	84.0	89.0	90.4	90.7	93.6	97.6	99.9	99.9	93.4	91.1	72.8	82.3
Clare	20.0	76.4	90.4	85.6	94.3	99.9	93.7	98.4	97.5	99.9	99.9	97.4	95.7	81.0	88.0
Cork	24.6	76.9	90.4	92.6	91.9	95.9	96.2	99.4	99.9	99.9	99.9	98.0	96.3	81.1	88.9
Donegal	9.3	52.4	72.4	73.7	79.8	86.9	84.3	88.1	90.8	98.6	99.9	88.0	84.9	58.7	77.0
Dublin	23.7	67.5	80.6	79.2	83.6	86.5	88.2	96.8	97.6	99.9	99.9	91.2	89.5	71.6	83.1
Galway	20.8	75.6	91.2	87.3	97.8	94.2	94.2	97.9	98.0	99.9	99.9	97.2	95.6	80.5	87.8
Kerry	20.4	79.1	91.4	85.6	91.1	94.5	94.5	96.7	97.1	98.2	99.9	95.4	94.3	83.0	87.4
Kildare	26.0	75.8	89.6	89.3	88.5	96.4	94.9	98.7	99.9	99.9	99.9	96.7	94.8	80.1	86.8
Kilkenny	24.1	76.4	87.4	85.8	91.9	90.5	88.6	93.9	95.9	97.2	99.9	92.7	91.4	79.9	84.2
Laois	19.5	71.7	87.5	84.8	85.5	83.1	88.7	92.2	96.4	95.9	99.1	89.7	88.1	76.6	80.0
Leitrim	12.1	72.1	88.0	82.4	93.9	99.9	94.4	96.4	97.2	99.9	99.9	98.5	96.3	77.2	87.5
Limerick	23.9	76.1	90.5	87.6	95.2	97.9	94.7	99.0	99.9	99.9	99.9	98.5	96.8	80.6	89.4
Longford	12.0	63.1	79.6	83.0	85.5	88.2	91.2	94.6	96.2	99.9	99.9	93.5	90.7	68.2	81.9
Louth	18.3	70.9	90.5	82.4	89.9	90.6	91.9	98.1	99.9	99.9	99.9	95.5	93.5	77.1	85.2
Mayo	14.5	69.6	90.4	85.9	98.6	99.9	96.3	96.8	97.6	99.9	99.9	98.3	96.2	76.4	88.1
Meath	22.4	74.3	89.0	83.7	91.8	96.3	93.5	96.6	98.7	99.9	99.9	95.6	93.6	78.8	84.9
Monaghan	10.0	58.0	79.3	76.1	85.7	82.7	83.3	86.8	92.1	99.9	99.9	87.9	85.4	64.6	76.8
Offaly	19.9	71.9	84.4	88.2	84.5	91.2	94.1	94.8	97.8	99.9	99.9	93.6	91.7	75.8	83.9
Roscommon	18.0	71.7	90.1	86.6	99.9	96.4	94.9	94.8	98.7	99.4	99.9	97.2	95.2	77.6	87.2
Sligo	19.4	77.9	93.8	88.8	86.8	99.9	99.2	98.5	99.9	99.9	99.9	98.9	97.3	82.9	89.5
Tipperary	20.2	76.4	92.0	84.8	95.7	98.1	96.2	99.6	99.9	99.9	99.9	99.5	97.6	81.4	89.7
Waterford	21.5	75.8	90.2	91.5	98.6	99.9	99.9	99.9	99.9	99.9	99.9	99.9	99.8	80.4	92.0
Westmeath	18.7	69.4	86.7	82.8	88.9	92.7	93.9	98.9	99.9	99.9	99.9	96.5	94.2	74.8	86.1
Wexford	22.7	75.9	92.7	88.8	94.7	97.8	96.9	99.9	99.9	99.9	99.9	99.9	98.2	81.3	90.3
Wicklow	28.9	79.7	92.7	85.6	90.3	99.4	99.3	99.9	99.9	99.9	99.9	99.4	97.8	83.7	90.2
Total*	21.2	72.1	86.9	84.8	89.2	92.2	92.5	97.4	99.0	99.9	99.9	95.1	93.3	76.7	85.9

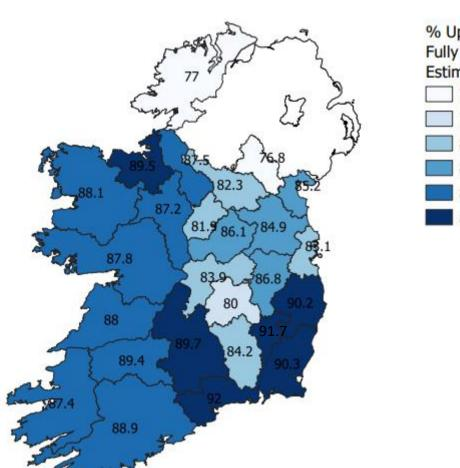
<sup>\*</sup>Based on CSO/HIU 2021 April 2021/H1 estimates

Note: Where calculation of estimated uptake exceeds 100% due to unidentified data quality issues or where the numerator exceeds the population estimate/denominator then the uptake has been rounded to 99.9%

<sup>\*\*</sup>Includes individuals resident in Northern Ireland (n=746) and where county of residence was not reported (n=1,435)

# Estimated % fully vaccinated of eligible population\* by county of residence\*\*





% Uptake Among 5+ yr olds Fully Vaccinated as a % of Estimated Population in 2021

- 76.8 79.3
- 79.3 81.9
- 81.9 84.4
- 84.4 86.9
- 86.9 89.5
- 89.5 92

<sup>\*</sup>Based on CSO/HIU 2021 April 2021/H1 estimates

<sup>\*\*</sup>Excludes individuals resident in Northern Ireland or where county of residence was not reported

## Estimated % booster and third dose immumocompromised vaccinated of eligible population\* by county of residence\*\* and age group



County of															
residence	5-11	12-15	16 - 17	18 - 19	20-29	30-39	40-49	50-59	60-69	70-79	80+	18+	12+	12-17	5+
Carlow	0.0	7.3	50.3	53.2	54.7	62.8	77.9	92.7	99.2	99.9	99.9	80.5	74.3	21.0	66.4
Cavan	0.1	7.5	49.3	44.9	48.4	59.2	71.5	83.2	92.7	99.4	98.0	74.2	68.3	20.3	60.5
Clare	0.0	5.0	48.0	47.5	53.8	65.9	73.1	87.4	94.0	99.9	99.9	78.6	72.4	19.1	65.0
Cork	0.1	7.7	54.7	55.9	57.6	68.5	79.4	92.4	99.9	99.9	99.9	82.1	76.3	22.2	68.4
Donegal	0.0	2.5	30.0	31.4	37.7	51.0	61.8	75.4	84.1	94.6	97.0	66.8	60.9	11.3	54.5
Dublin	0.0	6.8	44.5	43.3	49.3	58.6	69.4	86.4	93.8	99.9	99.9	72.1	67.5	18.5	60.9
Galway	0.0	5.9	49.6	47.6	54.9	63.7	75.1	86.3	92.9	99.9	99.9	77.3	71.7	19.6	64.3
Kerry	0.0	11.4	49.3	46.5	51.9	64.7	75.5	86.8	94.0	97.2	91.8	78.2	73.2	23.6	66.3
Kildare	0.0	7.0	51.8	50.7	51.4	66.0	76.7	91.1	98.5	99.9	99.6	78.0	71.5	21.0	63.2
Kilkenny	0.1	5.6	48.8	47.8	54.1	61.1	70.3	84.2	92.5	96.4	94.8	75.1	69.4	19.3	62.0
Laois	0.1	3.9	45.6	42.8	47.1	53.9	69.2	81.7	94.0	95.1	92.5	70.5	64.2	16.6	56.6
Leitrim	0.0	4.7	35.6	41.5	47.9	59.4	71.0	86.0	94.1	99.9	98.5	77.5	71.1	14.6	63.6
Limerick	0.0	6.1	51.4	50.8	56.1	66.2	75.5	89.3	98.3	99.9	99.9	80.0	74.3	20.3	66.8
Longford	0.0	2.4	33.6	38.2	44.1	56.4	70.2	83.1	93.2	99.9	99.9	73.7	66.9	12.1	59.4
Louth	0.0	3.8	43.0	37.3	45.0	55.1	68.5	84.1	94.9	99.9	99.9	72.5	66.4	16.1	59.0
Mayo	0.0	4.0	42.4	44.4	54.4	65.0	76.3	86.2	93.5	98.3	94.7	79.1	73.0	16.5	65.8
Meath	0.0	5.4	43.8	41.2	48.4	61.0	72.0	85.9	94.9	99.9	97.8	74.0	67.2	17.2	59.0
Monaghan	0.0	2.4	41.0	36.6	45.1	50.2	64.1	77.1	88.1	97.5	95.5	68.5	62.8	14.3	55.6
Offaly	0.1	5.3	49.7	48.2	47.2	57.9	74.8	85.6	94.4	99.5	97.8	74.8	68.8	19.4	61.4
Roscommon	0.0	4.3	40.4	42.9	55.3	61.3	74.4	82.9	94.4	97.7	97.4	77.7	71.5	15.8	64.1
Sligo	0.0	5.4	46.9	49.1	47.2	68.7	79.9	88.9	99.0	99.9	98.3	80.3	74.4	18.2	67.0
Tipperary	0.1	5.6	49.4	44.5	53.7	64.4	75.4	88.9	99.9	99.9	99.9	80.3	74.2	19.6	66.6
Waterford	0.1	6.9	48.4	50.8	57.2	70.7	78.7	91.1	98.7	99.9	99.9	82.1	75.9	20.2	68.4
Westmeath	0.0	4.3	42.1	40.6	46.8	59.7	74.0	88.0	99.2	99.9	99.9	75.9	69.8	16.2	62.2
Wexford	0.1	6.5	50.9	48.5	53.6	64.5	76.7	90.0	99.9	99.9	99.9	80.5	74.3	20.7	66.6
Wicklow	0.0	9.5	56.9	50.9	54.4	70.2	81.5	92.1	99.9	99.9	99.9	82.9	76.5	24.2	68.2
Total*	0.0	6.3	47.1	46.0	51.3	61.8	73.2	87.3	95.7	99.9	99.9	76.2	70.6	19.0	63.2

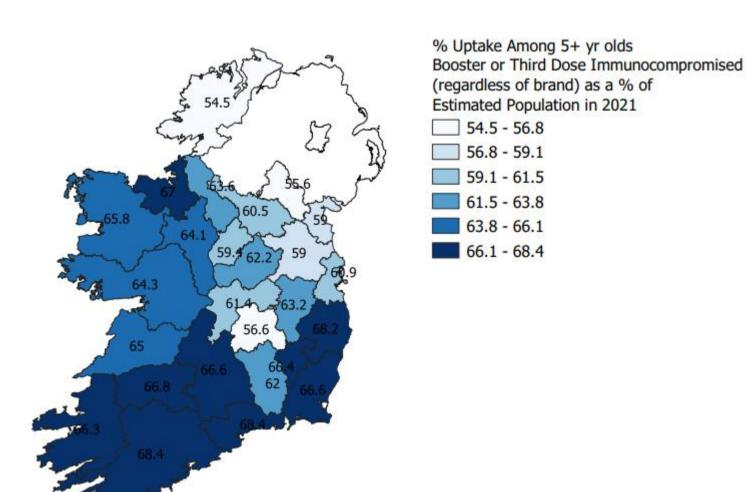
<sup>\*</sup>Based on CSO/HIU 2021 April 2021/H1 estimates

Note: Where calculation of estimated uptake exceeds 100% due to unidentified data quality issues or where the numerator exceeds the population estimate/denominator then the uptake has been rounded to 99.9%

<sup>\*\*</sup>Includes individuals resident in Northern Ireland (n=455) and where county of residence was not reported (n=843)

# Estimated % booster and third dose immumocompromised of eligible population\* by county of residence\*\*





<sup>\*</sup>Based on CSO/HIU 2021 April 2021/H1 estimates

<sup>\*\*</sup>Excludes individuals resident in Northern Ireland or where county of residence was not reported

### **Acknowledgements**



Sincere thanks to the following for providing the data for this report:

- National Immunisation Office (NIO)
- Office of the Chief Information Officer (OCIO)
- HSE Integrated Information Services (IIS) and COVAX Implementation team of Salesforce, IBM, PWC, EY
- HSE procurement/acute hospitals/CHOs/vaccinating teams and administrators/IT staff
- HSE Health Intelligence, Strategic Planning & Transformation Unit



@hpscireland



@hpscireland

